

Profit from the Eagle Advantage®

### **Specification Sheet**

### **Short Form Specifications**

Eagle AdjusTable® Work Surface System with Wire Overshelf System, model \_\_\_\_\_\_. Heavy gauge brushed stainless steel top with choice of base combination: one wire undershelf and one C-frame or H-frame, or two C-frames or H-frames. Two 14"-wide (chrome, stainless steel) wire overshelves. Two 33" front posts, two 63" rear posts, and two 29" front posts for wire overshelves. Wire undershelves and overshelves feature patented QuadTruss® design (patent #5,390,803).



AdjusTable® with Wire Overhead System
—shown with two C-frame bases

#### **Options / Accessories**

| Drawers | Utility drawers**      |
|---------|------------------------|
| Lock    | Keyboard stations**    |
| Casters | Additional undershelve |

# Item No.: \_\_\_\_\_\_ Project No.: \_\_\_\_\_ S.I.S. No.: \_\_\_\_\_

# AdjusTable® Work Surface System with Wire Overhead System

#### **MODELS:**

| <b>□</b> W0A*2436* | □W0A*3036*         | □W0A*3636*         | □KBD-1/SS       |
|--------------------|--------------------|--------------------|-----------------|
| <b>□</b> W0A*2448* | <b>□</b> W0A*3048* | <b>□</b> W0A*3648* | <b>□</b> 501571 |
| <b>□</b> W0A*2460* | <b>□</b> W0A*3060* | <b>□</b> W0A*3660* | <b>□</b> 501572 |

# adjusTable®

### **Design and Construction Features on All Units**

- Stainless steel work surface available in solid or perforated, with brushed finish.
- All work surface tabletops feature hat channel underneath for added strength.
- Two 33" (838mm) front posts.
- Two 63" (1600mm) rear posts.
- Two 29" (737mm) front posts for wire overshelves.
- All posts are numbered in 1" (25mm) increments for flexible and level positioning of the base that you choose. Available in chrome or stainless steel finish.
- Two 14" (356mm)-wide chrome or stainless steel wire overshelves mount to rear posts and to 29" (737mm) posts.
- Base combination available with or without wire undershelf, with chrome or stainless steel H-frame(s) or C-frame(s).
- An almost unlimited number of custom configurations can be created by adding undershelves.
- 341/2" (876mm) working height.

### **EAGLE GROUP**

100 Industrial Boulevard, Clayton, DE 19938-8903 USA Phone: 302-653-3000 • 800-441-8440 • Fax: 302-653-2065 www.eaglegrp.com

www.eaglemhc.com

For custom configuration or fabrication needs, contact our **SpecFAB® Division**. Phone: 302-653-3000 • Fax: 302-653-2065 • e-mail: quotes@eaglegrp.com





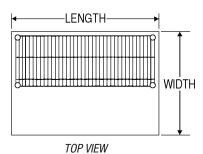
EG04.04C Rev. 05/25

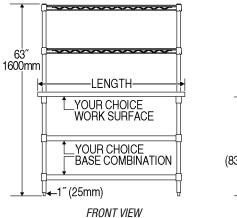
<sup>\*\*</sup> See back page for these options.

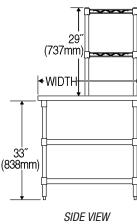
<sup>\*</sup> See charts for complete model numbers.



# AdjusTable® Work Surface Systems with Wire Overhead System







### "WOAC" Series Tables

Brushed 16/304 stainless steel solid top and chrome wire overshelves, with choice of:

- Two knocked down chrome C-frames
- Two knocked down chrome H-frames
- One chrome C-frame and one chrome wire undershelf
- One chrome H-frame and one chrome wire undershelf
- Two chrome wire undershelves

| length    |            | weight |      | WITH TWO<br>C-FRAMES | WITH TWO<br>H-FRAMES | WITH ONE C-FRAME<br>AND ONE WIRE SHELF | WITH ONE H-FRAME<br>AND ONE WIRE SHELF | WITH TWO<br>WIRE SHELVES |
|-----------|------------|--------|------|----------------------|----------------------|--|--|--------------------------|
| in.       | mm         | lb. kg |      | model #              | model #              | model #                                | model #                                | model #                  |
| 24" x 36" | 610 x 914  | 65     | 29.5 | W0AC2436T-2C         | W0AC2436T-2H         | W0AC2436T-1C-1W                        | W0AC2436T-1H-1W                        | W0AC2436T-2W             |
| 24" x 48" | 610 x 1219 | 81     | 36.7 | W0AC2448T-2C         | WOAC2448T-2H         | W0AC2448T-1C-1W                        | W0AC2448T-1H-1W                        | W0AC2448T-2W             |
| 24" x 60" | 610 x 1524 | 97     | 44.0 | W0AC2460T-2C         | W0AC2460T-2H         | W0AC2460T-1C-1W                        | WOAC2460T-1H-1W                        | W0AC2460T-2W             |
| 30" x 36" | 762 x 914  | 75     | 34.0 | W0AC3036T-2C         | W0AC3036T-2H         | W0AC3036T-1C-1W                        | W0AC3036T-1H-1W                        | W0AC3036T-2W             |
| 30" x 48" | 762 x 1219 | 94     | 42.6 | W0AC3048T-2C         | W0AC3048T-2H         | W0AC3048T-1C-1W                        | W0AC3048T-1H-1W                        | W0AC3048T-2W             |
| 30" x 60" | 762 x 1524 | 113    | 51.3 | W0AC3060T-2C         | W0AC3060T-2H         | W0AC3060T-1C-1W                        | WOAC3060T-1H-1W                        | W0AC3060T-2W             |
| 36" x 36" | 914 x 914  | 85     | 38.6 | W0AC3636T-2C         | W0AC3636T-2H         | W0AC3636T-1C-1W                        | W0AC3636T-1H-1W                        | W0AC3636T-2W             |
| 36" x 48" | 914 x 1219 | 108    | 49.0 | W0AC3648T-2C         | WOAC3648T-2H         | W0AC3648T-1C-1W                        | W0AC3648T-1H-1W                        | W0AC3648T-2W             |
| 36" x 60" | 914 x 1524 | 131    | 59.4 | W0AC3660T-2C         | W0AC3660T-2H         | W0AC3660T-1C-1W                        | WOAC3660T-1H-1W                        | W0AC3660T-2W             |



## AdjusTable® Work Surface Systems with Wire Overhead System

### "WOAS" Series Tables

Brushed 16/304 stainless steel solid top and stainless steel wire overshelves, with choice of:

- Two knocked down stainless steel C-frames
- Two knocked down stainless steel H-frames
- One stainless steel C-frame and one stainless steel wire undershelf
- · One stainless steel H-frame and one chrome wire undershelf
- Two stainless steel wire undershelves

|        |          |            |        | WITH TWO | WITH TWO     | WITH ONE C-FRAME | WITH ONE H-FRAME   | WITH TWO           |              |
|--------|----------|------------|--------|----------|--------------|------------------|--------------------|--------------------|--------------|
| length |          | th         | weight |          | C-FRAMES     | H-FRAMES         | AND ONE WIRE SHELF | AND ONE WIRE SHELF | WIRE SHELVES |
|        | in.      | mm         | lb.    | kg       | model #      | model #          | model #            | model #            | model #      |
| 2      | 4″ x 36″ | 610 x 914  | 65     | 29.5     | W0AS2436T-2C | W0AS2436T-2H     | W0AS2436T-1C-1W    | W0AS2436T-1H-1W    | W0AS2436T-2W |
| 2      | 4″ x 48″ | 610 x 1219 | 81     | 36.7     | W0AS2448T-2C | W0AS2448T-2H     | W0AS2448T-1C-1W    | W0AS2448T-1H-1W    | W0AS2448T-2W |
| 2      | 4″ x 60″ | 610 x 1524 | 97     | 44.0     | W0AS2460T-2C | W0AS2460T-2H     | W0AS2460T-1C-1W    | W0AS2460T-1H-1W    | W0AS2460T-2W |
| 3      | 0″ x 36″ | 762 x 914  | 75     | 34.0     | W0AS3036T-2C | W0AS3036T-2H     | W0AS3036T-1C-1W    | W0AS3036T-1H-1W    | W0AS3036T-2W |
| 3      | 0" x 48" | 762 x 1219 | 94     | 42.6     | W0AS3048T-2C | W0AS3048T-2H     | W0AS3048T-1C-1W    | W0AS3048T-1H-1W    | W0AS3048T-2W |
| 3      | 0″ x 60″ | 762 x 1524 | 113    | 51.3     | W0AS3060T-2C | W0AS3060T-2H     | W0AS3060T-1C-1W    | WOAS3060T-1H-1W    | W0AS3060T-2W |
| 3      | 6″ x 36″ | 914 x 914  | 85     | 38.6     | W0AS3636T-2C | W0AS3636T-2H     | W0AS3636T-1C-1W    | W0AS3636T-1H-1W    | W0AS3636T-2W |
| 3      | 6″ x 48″ | 914 x 1219 | 108    | 49.0     | W0AS3648T-2C | W0AS3648T-2H     | W0AS3648T-1C-1W    | W0AS3648T-1H-1W    | W0AS3648T-2W |
| 3      | 6″ x 60″ | 914 x 1524 | 131    | 59.4     | W0AS3660T-2C | W0AS3660T-2H     | W0AS3660T-1C-1W    | W0AS3660T-1H-1W    | W0AS3660T-2W |

### "WOAP" Series Tables

Brushed 14/304 stainless steel perforated\* top (%"-diameter holes on 1" center) and stainless steel wire overshelves, with choice of:

- Two knocked down stainless steel C-frames
- Two knocked down stainless steel H-frames
- One stainless steel C-frame and one stainless steel wire undershelf
- One stainless steel H-frame and one stainless steel wire undershelf
- Two stainless steel wire undershelves

| length  |                | weight |      | WITH TWO<br>C-FRAMES | WITH TWO<br>H-FRAMES | WITH ONE C-FRAME<br>AND ONE WIRE SHELF | WITH ONE H-FRAME<br>AND ONE WIRE SHELF | WITH TWO<br>WIRE SHELVES |
|---------|----------------|--------|------|----------------------|----------------------|--|--|--------------------------|
| in.     | mm             | lb.    | kg   | model #              | model #              | model #                                | model #                                | model #                  |
| 24" x 3 | 610 x 914      | 65     | 29.5 | W0AP2436T-2C         | W0AP2436T-2H         | W0AP2436T-1C-1W                        | W0AP2436T-1H-1W                        | W0AP2436T-2W             |
| 24" x 4 | 8″ 610 x 1219  | 81     | 36.7 | W0AP2448T-2C         | W0AP2448T-2H         | W0AP2448T-1C-1W                        | W0AP2448T-1H-1W                        | W0AP2448T-2W             |
| 24" x 6 | 610 x 1524     | 97     | 44.0 | W0AP2460T-2C         | W0AP2460T-2H         | W0AP2460T-1C-1W                        | WOAP2460T-1H-1W                        | W0AP2460T-2W             |
| 30″ x 3 | 6″ 762 x 914   | 75     | 34.0 | W0AP3036T-2C         | W0AP3036T-2H         | W0AP3036T-1C-1W                        | W0AP3036T-1H-1W                        | W0AP3036T-2W             |
| 30" x 4 | 8″ 762 x 1219  | 94     | 42.6 | W0AP3048T-2C         | W0AP3048T-2H         | W0AP3048T-1C-1W                        | W0AP3048T-1H-1W                        | W0AP3048T-2W             |
| 30" x 6 | 60″ 762 x 1524 | 113    | 51.3 | W0AP3060T-2C         | W0AP3060T-2H         | W0AP3060T-1C-1W                        | WOAP3060T-1H-1W                        | W0AP3060T-2W             |
| 36" x 3 | 6″ 914 x 914   | 85     | 38.6 | W0AP3636T-2C         | W0AP3636T-2H         | W0AP3636T-1C-1W                        | W0AP3636T-1H-1W                        | W0AP3636T-2W             |
| 36" x 4 | 8" 914 x 1219  | 108    | 49.0 | W0AP3648T-2C         | W0AP3648T-2H         | W0AP3648T-1C-1W                        | WOAP3648T-1H-1W                        | W0AP3648T-2W             |
| 36" x 6 | 60″ 914 x 1524 | 131    | 59.4 | W0AP3660T-2C         | W0AP3660T-2H         | W0AP3660T-1C-1W                        | WOAP3660T-1H-1W                        | W0AP3660T-2W             |

<sup>\*</sup> For perforated tops, laminar air flow is 23-25%, depending on size.



| Item No.:    |  |
|--------------|--|
| Project No.: |  |
| S.I.S. No.:  |  |
|              |  |

# AdjusTable® Work Surface Systems with Wire Overhead System

### **Options**

### **Optional Table Mount Keyboard Station**

201/2" wide x 111/2" deep (521 x 292mm).

weight

lbs. kq 6.0 2.7



### **Optional Utility Drawers**

Stainless steel construction. Guides and rollers included.

|              |     |     |               |     |                            | AN   | D PULI | . FLANGE<br><u>. FRONT</u> | ASSEMBLY |    |       |  |
|--------------|-----|-----|---------------|-----|----------------------------|------|--------|----------------------------|----------|----|-------|--|
| length width |     | dth | height weight |     | model # weight lbs. kg mod |      |        |                            |          |    |       |  |
| in.          | mm  | in. | mm            | in. | mm                         | lbs. | kg     | model #                    | lbs.     | kg | model |  |
| 20″          | 508 | 20" | 508           | 5″  |                            |      |        | 501571                     |          |    |       |  |
|              |     |     |               |     |                            |      |        |                            |          |    |       |  |

<sup>\*</sup> Assembly comes complete with housing, drawer, drawer pan, and drawer front.





**EAGLE GROUP** 

100 Industrial Boulevard, Clayton, DE 19938-8903 USA Phone: 302-653-3000 or 800-441-8440 • Fax: 302-653-2065

www.eaglegrp.com • www.eaglemhc.com

Printed in U.S.A. ©2025 by Eagle Group

Rev. 05/25