INSTRUCTION SHEET #A221655

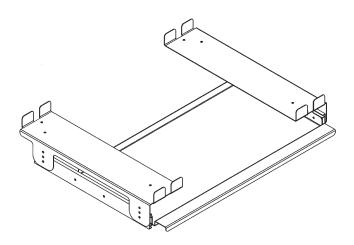
## **#KBD-2/SS Keyboard Drawer** for 24" & 30" Wire Shelves

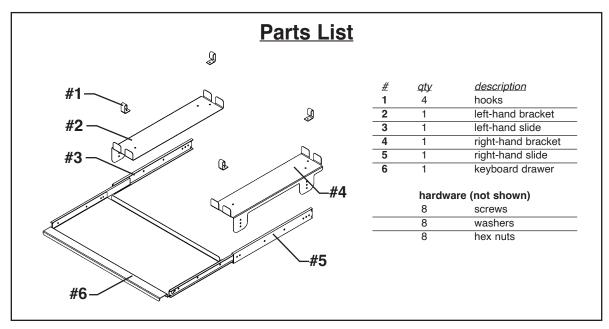
### **ASSEMBLY INSTRUCTIONS**

#### **CAUTION**

INSPECT CONTENTS IMMEDIATELY AND FILE CLAIM WITH DELIVERING CARRIER FOR ANY DAMAGE. **SAVE YOUR BOX AND ALL PACKING MATERIALS.** YOU ARE RESPONSIBLE FOR DAMAGE TO YOUR UNIT IF RETURNED IMPROPERLY PACKED.

Thank you for your purchase. Before assembly, read this instruction sheet carefully. After reading, be sure to store this instruction in a safe place, should it be needed for future reference.







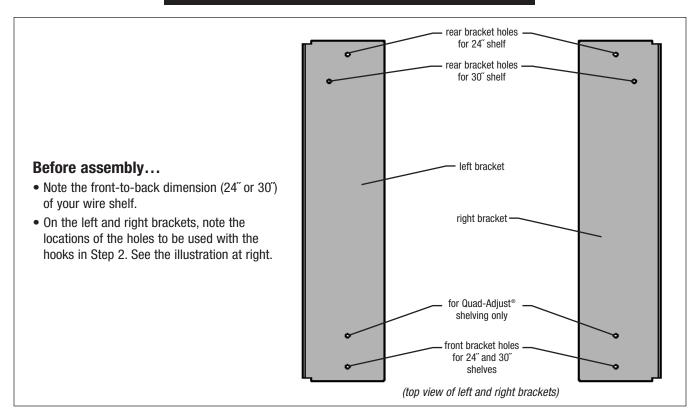
EG9838 Revised 01/25



- 100 Industrial Boulevard, Clayton, Delaware 19938-8903 U.S.A.
- Phone: 302/653-3000 800/441-8440 Fax: 302/653-2065
- www.eaglegrp.com www.eaglemhc.com

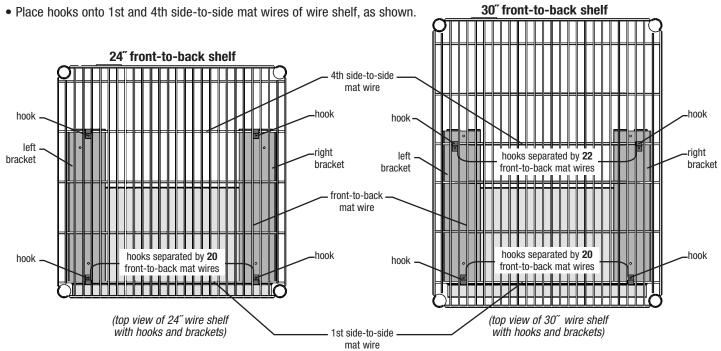
# **#KBD-2/SS Keyboard Drawer** for 24" & 30" Wire Shelves

### **ASSEMBLY INSTRUCTIONS**



#### Step 1 - Determine location of brackets.

- Using the appropriate illustration below as a guide, please note the number of front-to-back mat wires that separate the hooks at the front and rear of the brackets.
- Please note the locations of the hooks in relation to the locations of the brackets.



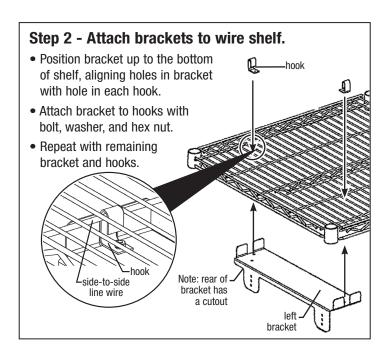
(continued on next page)

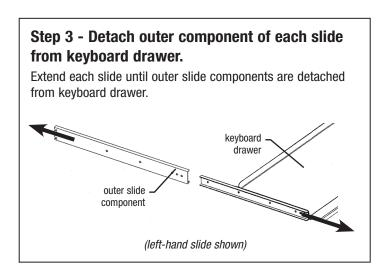
# **#KBD-2/SS Keyboard Drawer** for 24" & 30" Wire Shelves

### **ASSEMBLY INSTRUCTIONS**

#### Please note:

For instructional purposes, this instruction sheet will show assembly of keyboard drawer to a 24" wire shelf.





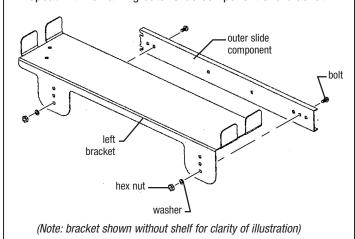
(continued on back page)

# **#KBD-2/SS Keyboard Drawer** for 24" & 30" Wire Shelves

### **ASSEMBLY INSTRUCTIONS**

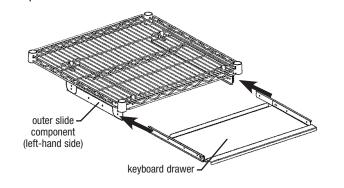
#### **Step 4 - Attach outer slide components to brackets.**

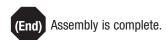
- Attach outer slide component to bracket with bolt, washer, and hex nut at the holes shown in illustration.
- Repeat with remaining outer slide component and bracket.



### Step 5 - Assemble keyboard drawer to outer slide components.

Align each side of drawer with both outer slide components, and push.







- 100 Industrial Boulevard, Clayton, Delaware 19938-8903 U.S.A.
- Phone: 302/653-3000 800/441-8440 Fax: 302/653-2065
- www.eaglegrp.com www.eaglemhc.com