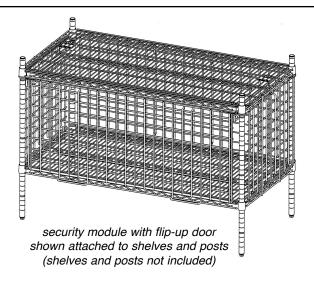
INSTRUCTION SHEET #A219771

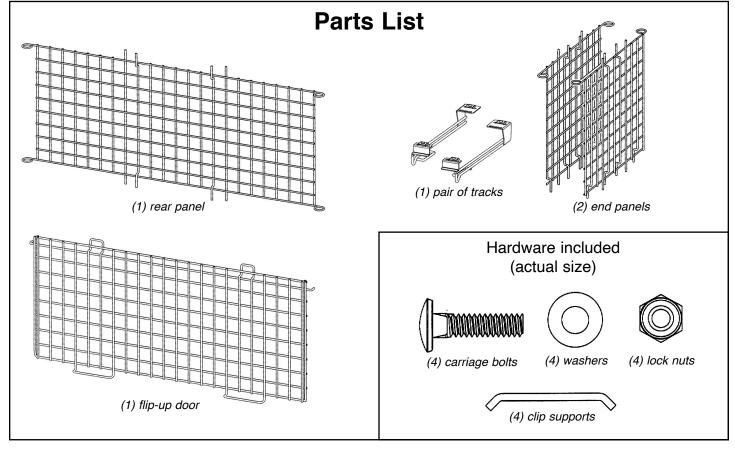
## **Security Modules** with Flip-Up Door

#### **ASSEMBLY INSTRUCTIONS**

#### **CAUTION**

INSPECT CONTENTS IMMEDIATELY AND FILE CLAIM WITH DELIVERING CARRIER FOR ANY DAMAGE. **SAVE YOUR BOX AND ALL PACKING MATERIALS.**YOU ARE RESPONSIBLE FOR DAMAGE TO YOUR UNIT IF RETURNED IMPROPERLY PACKED.





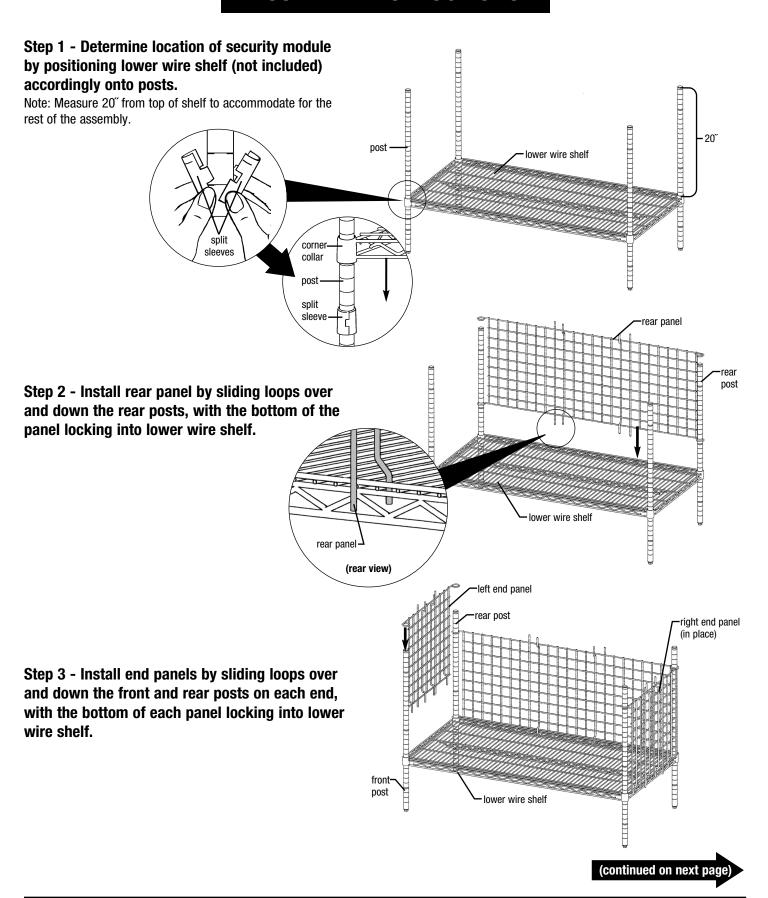
EG10087 Revised 10/23



- 100 Industrial Boulevard, Clayton, Delaware 19938-8903 U.S.A.
- Phone: 302/653-3000 800/441-8440 Fax: 302/653-2065
- www.eaglegrp.com www.eaglegrpnews.com www.eaglemhc.com

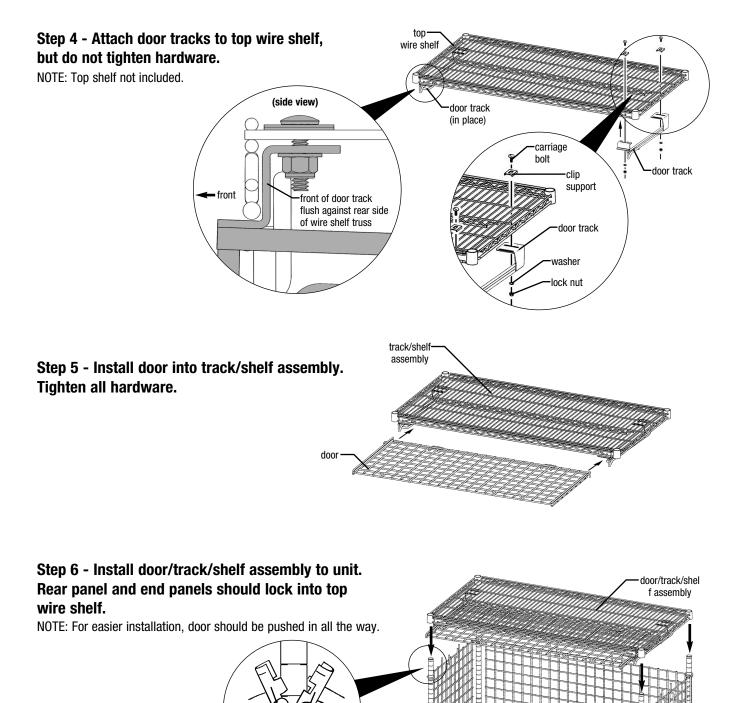
## **Security Modules** with Flip-Up Door

#### **ASSEMBLY INSTRUCTIONS**



## **Security Modules** with Flip-Up Door

### **ASSEMBLY INSTRUCTIONS**



wire shelf

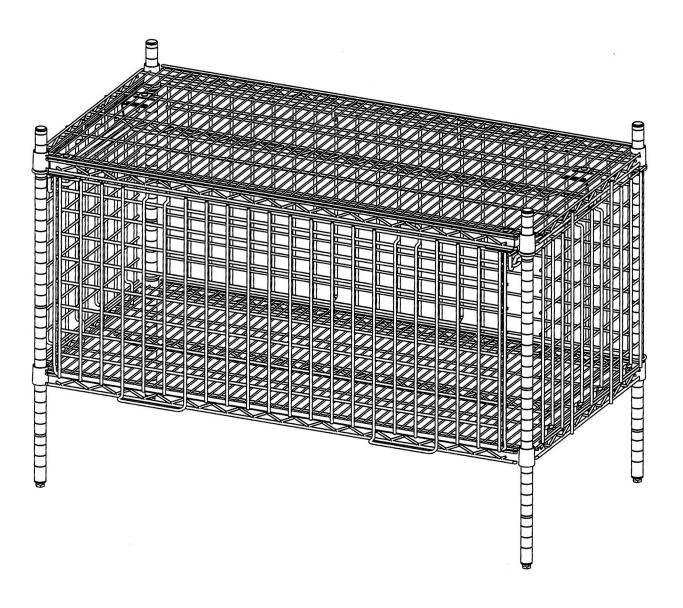
split sleeve

split

Assembly is complete.

# **Security Modules** with Flip-Up Door

### **ASSEMBLY INSTRUCTIONS**





- 100 Industrial Boulevard, Clayton, Delaware 19938-8903 U.S.A.
- Phone: 302/653-3000 800/441-8440 Fax: 302/653-2065
- www.eaglegrp.com www.eaglegrpnews.com www.eaglemhc.com