

Profit from the Eagle Advantage®

Specification Sheet

Short Form Specifications

Overall cart dimensions of 31% width x 21% length for end-load models. Overall cart dimensions of 21% width x 31% length for side-load models. Transports 17% x 25% trays. Slides with 1% spacing carry 38 trays. Slides with 3% spacing carry 20 trays. Overall height of 67%. Four 5% resilent swivel casters, two with brake.

		A	
	17.47		
The same	777	瞯	TITLE TO THE TOTAL OF THE TOTAL
	~ ~	44	
	-	н	
131		拙	
100		TBI	
		刊	_
136		ш	- 11
12	-	П	28
III.	1	#N	_ iii
			_ 11
		П	
0		÷ii	
100		Шi	
iii		Πil	
100		48	_ 1011
	l ii	T	- 0
100		Щ	
10		H	
10			
		ш	
10.		rii)	-
		TIN.	
		H	211
3-		iil	2
14			
100		ΗШ	
2		Hi	2
		ш	
12		H-ii	100
10		H	
3		it i	
		H.	
		н	里計
2-		П	
8		H	
		Н	
Mi .		П	
D-		i Fi	
3		ш	
BB 1			
		Ϋ́	
8-	-	Ш	
		H	
		m	
	1	Ш.	
	1	Ш	
		m	
H	1		
100		Ш	
1	1	ηŧ	
H	1	Ы	- waste and
19	1	Ш	
	1		
182		떪	
	2	镼	The same of the sa
	S		Chillippe Committee Commit
	1	81	
	VX	90	
		6	

electronic tray cart, side load,
with optional ESD tray

Item No.:	
Project No.:	
S.I.S. No.:	

Electronic Tray Carts

	_	_		^
w	"	n	ы	~

- □ WTRE38-Z
- ☐ WTRE20-Z
- □ WTRS38-Z
- □ WTRS20-Z

Design and Construction Features

- A practical and economic method of transporting or storing 17%" x 25%" (454 x 654mm) conductive trays.
- Zinc-plated wire shelves, chrome posts, and aluminum split sleeves.
- 5" (127mm)-diameter swivel casters with resilient tread, two with brake.
- Units can be made conductive by adding an optional drag chain or ESD grounding cable.
- End-load and side-load units available.
- No tools required for assembly.
- Shipped knocked down.

Options / Accessories

- ESD Tray
- ESD Grounding Cable
- ☐ Anti-Static Drag Chain

EAGLE GROUP

100 Industrial Boulevard, Clayton, DE 19938-8903 USA Phone: 302-653-3000 • 800-441-8440 • Fax: 302-653-2065

www.eaglegrp.com www.eaglemhc.com

For custom configuration or fabrication needs, contact our **SpecFAB® Division**. Phone: 302-653-3000 • Fax: 302-653-2065 • e-mail: quotes@eaglegrp.com

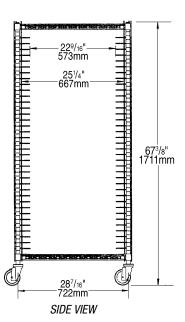
EG07.05 Rev. 10/23



Item No.:	
Project No.:	
S.I.S. No.:	

Electronic Tray Carts





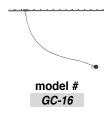
(#WTRS38-Z shown)

		overall dimensions							slic	ling	full size	
		width		length		height		weight		space		pan
model #	description	in.	mm	in.	mm	in.	mm	lbs.	kg	in.	mm	capacity
WTRE38-Z	end load	30″	762	21″	533	67%"	1711	65	29.5	1½″	38	38
WTRE20-Z	end load	30"	762	21"	533	67%"	1711	74	33.6	3″	76	20
WTRS38-Z	side load	21″	533	30″	762	67%"	1711	65	29.5	1½″	38	38
WTRS20-Z	side load	21"	533	30"	762	67%"	1711	74	33.6	3″	76	20

Options for Electronic Tray Carts

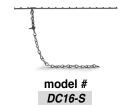
ESD Grounding Cable

Provides greater dependability on mobile units. Replaces conductive casters when used with conductive split sleeves. Easily installed.



Anti-Static Drag Chain

16" (406mm) long. Used for conductive applications.



EAGLE GROUP

100 Industrial Boulevard, Clayton, DE 19938-8903 USA Phone: 302-653-3000 or 800-441-8440 • Fax: 302-653-2065 www.eaglegrp.com • www.eaglemhc.com

©2023 by Eagle Group

Rev. 10/23

Printed in U.S.A.