Gowning Benches



Specification Sheet

Short Form Specifications

Solid Gowning Benches: 9^{*r*}- and 12^{*r*}-wide 300 series stainless solid benches. #4 brushed stainless steel finish. Flanged foot plates. 36^{*r*} to 84^{*r*} length. 90[°] downturn on each end.

Wire Gowning Benches: 14["]-deep wire bench in 36["] to 72["] length. 62% laminar flow. Stainless steel or chrome plated. Triangular foot plates mounted to 1["]-diameter legs.

Gowning Benches with Standard Undershelf: 18[°]-wide, 300 series stainless steel, 36° to 72° in length. #4 brushed stainless steel seat. Solid or perforated seat. $\frac{34^{\circ}}{x}$ x 1[°] centered perforation pattern. 18[°]-tall posts with triangular foot plates. One 14[°]-wide undershelf is standard, with additional shelves optional.



EAGLE GROUP

100 Industrial Boulevard, Clayton, DE 19938-8903 USA

Phone: 302-653-3000 • 800-441-8440 • Fax: 302-653-2065

www.eaglegrp.com www.eaglegrpnews.com www.eaglemhc.com

For custom configuration or fabrication needs, contact our **SpecFAB® Division.** Phone: 302-653-3000 • Fax: 302-653-2065 • e-mail: quotes@eaglegrp.com

EG04.03 Rev. 10/23

Item No.: _____ Project No.: _____ S.I.S. No.: _____

Gowning Benches

MODELS:		
🖵 CRB09*	🖵 W14*	🖵 1436S
🗆 CRB12*	PCRB18*	🗆 1448S
🖵 CRB18*	🖵 SD14-4S	🗆 1460S

* See charts on back for complete model numbers.

Solid Gowning Benches

- Seats: Front and rear feature a rolled edge, with ends turned down 90°. 14 gauge type 304 stainless steel. Stainless steel channels run underside for added stability. 500-lb. (227 kg) weight capacity.
- Legs: 1% (41mm)-diameter, 17 (432mm) high, 16 gauge type 304 stainless steel. Benches that are 72 (1829mm) and longer consist of six legs. Legs joined by stainless steel front-to-back crossbracing. Legs recessed in gussets that are joined to channels that run underside seat.
- Foot plates: Heavy gauge stainless steel, flanged. Allows for bench to be bolted to floor if desired.

Wire Gowning Benches

- Seats: 14" (356mm) wide.
- Legs: 1" (25mm) diameter posts, 18" (457mm) high, 16 gauge type 304 stainless steel.
- Foot plates: 13 gauge stainless steel, triangular. Allows for bench to be bolted to floor if desired.
- Channel frame: 1" (25mm)-square channel, 14 gauge stainless steel.

Gowning Benches with Standard Undershelf

- Seats: Front and rear feature a rolled edge, with ends turned down 90°. Stainless steel finish on all seats. 500-lb. (227 kg) weight capacity.
- Perforated seats: 18" (457mm) wide. ¾" (19mm) perforations on 1" (25mm) centers, allowing a 40% laminar flow.
- Solid seats: 18" (457mm) wide. 14 gauge type 304.
- Legs: 1" (25mm) diameter posts, 18" (457mm) high, 16 gauge type 304 stainless steel. 72" (1829mm) benches consist of six legs.
- Foot plates: 13 gauge stainless steel, triangular. Allows for bench to be bolted to floor if desired.
- Undershelf: Features patented Quad-Truss[®] design (patent #5,390,803). 14" x 36" (356 x 914mm) wire shelf, type 304 stainless steel. 72" (1829mm) benches consist of two 14" x 36" (356 x 914mm) wire shelves with S-hooks.

Spec sheets available for viewing, printing or downloading from our online literature library at our websites

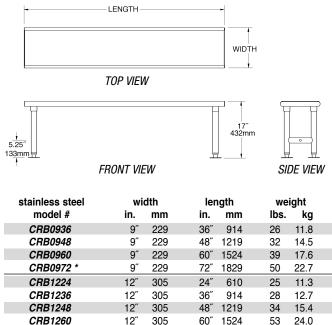
Eagle Foodservice Equipment, Eagle MHC, and SpecFAB® are divisions of Eagle Group. ©2023 by the Eagle Group

Gowning Benches



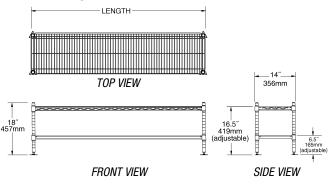
Gowning Benches

Solid Gowning Benches



Item No.:	
Project No.:	
S.I.S. No.:	

Wire Gowning Benches

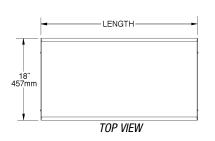


chrome stainless steel		wio	width		length		weight	
model #	model #	in.	mm	in.	mm	lbs.	kg	
W1436-GBC	W1436-GBS	14″	356	36″	914	18	8.2	
W1448-GBC	W1448-GBS	14″	356	48″	1219	22	10.0	
W1460-GBC	W1460-GBS	14″	356	60″	1524	25	11.3	
W1472-GBC	W1472-GBS	14″	356	72″	1829	30	13.6	

* Comes with six legs.

CRB1272 *

CRB1284 *



12″

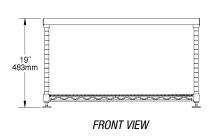
12″

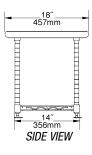
305

305

72″ 1829

84″ 2134





56

62

25.4

28.1

Gowning Benches with Standard Undershelf

with Perforated Seat stainless steel	stainless steel	wi	dth	le	ngth	wei	ght
model #	model #	in.	mm	in.	mm	lbs.	kg
PCRB1836	CRB1836	18″	457	36″	914	44	20.0
PCRB1848	CRB1848	18″	457	48″	1219	50	22.7
PCRB1860	CRB1860	18″	457	60″	1524	56	25.4
PCRB1872 *	CRB1872 *	18″	457	72″	1829	62	28.1
* Comes with six legs.							

Options for Gowning Benches with Standard Undershelf

Stainless Steel Dividers

	len	gth	he	ight	weight	
model #	in.	mm	in.	mm	lbs.	kg
SD14-4S	14″	356	4″	102	1.0	0.5

Additional Stainless Steel Undershelves*

	width		len	gth	weight	
model #	in.	mm	in.	mm	lbs.	kg
1436S *	14″	356	36″	914	8	3.6
1448S	14″	356	48″	1219	10	4.6
1460S	14″	356	60″	1524	14	6.4

* Two #1436S undershelves required for 72" (1829mm)-long benches.

EAGLE GROUP

100 Industrial Boulevard, Clayton, DE 19938-8903 USA Phone: 302-653-3000 or 800-441-8440 • Fax: 302-653-2065 www.eaglegrp.com • www.eaglegrpnews.com • www.eaglemhc.com

Printed in U.S.A. ©2023 by Eagle Group Rev. 10/23

Spec sheets available for viewing, printing or downloading from our online literature library at our websites

Although every attempt has been made to ensure the accuracy of the information provided, we cannot be held responsible for typographical or printing errors. Information and specifications are subject to change without notice. Please confirm at time of order.