

Profit from the Eagle Advantage®

## **Specification Sheet**

### **Short Form Specifications**

Eagle Chemical Storage Wall Cabinet, model
\_\_\_\_\_\_\_. Available with heavy gauge type 300 or
430 series stainless steel construction, with stainless steel fixed
center shelf and top sloped for cleaning. Back is recessed, with
concealed mounting plate for installation. Available with left- or
right-hinged door, with or without factory-installed door lock.
Door is double-panel stainless steel, with magnetic catch, and
removable for cleaning. All units are 24" (610mm) end-to-end,
15" (381mm) front-to-back.

Item No.: Project No.:	
S.I.S. No.:	

## **Chemical Storage Wall Cabinets**

	^	n		c.
۷I	U	v	E	LO:

- □ WCH-24C-L□ WCH-24C-LL
  - □ WCH4-24C-L□ WCH4-24C-LL
- □ WCH-24C-R
- ☐ WCH4-24C-R
- ☐ WCH-24C-RL
- ☐ WCH4-24C-RL



#### **Design and Construction Features**

- Units available with 300 or 430 series stainless steel construction.
- Top is sloped forward to help reduce dust build-up.
- Stationary center shelf features safety edges. Additional shelves can be specified and are factory installed.
- Ends, back and bottom are folded and spot-welded together.
   All feature safety edges.
- Back is recessed, with full-length concealed mounting plate for easy installation\*. "Z"-brackets included.
- Both side panels are vented.
- Cabinets are available left- or right-hinged stainless steel doors, with or without door lock.
- All doors are double-panel and removable for easy cleaning.

#### **EAGLE GROUP**

www.eaglemhc.com

100 Industrial Boulevard, Clayton, DE 19938-8903 USA Phone: 302-653-3000 • 800-441-8440 • Fax: 302-653-2065 www.eaglegrp.com www.eaglegrpnews.com

For custom configuration or fabrication needs, contact our **SpecFAB® Division**. Phone: 302-653-3000 • Fax: 302-653-2065 • e-mail: quotes@eaglegrp.com



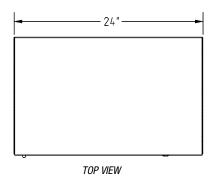
EG20.11 Rev. 01/23

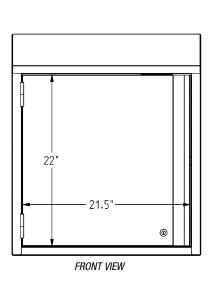
<sup>\*</sup> Wall mounting hardware not included.

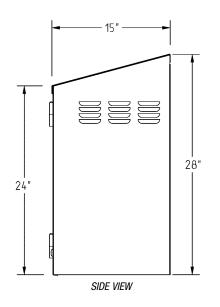


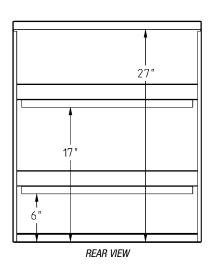
Item No.:
Project No.:
S.I.S. No.:

# **Chemical Storage Wall Cabinets**









(model #WCH-24C-LL shown)

description	length in.	x width mm	wei	ght kg	Type 300 model #	Type 430 model #
all stainless steel, with left-hinged door	24" x 15"	610 x 381	116	52.6	WCH-24C-L	WCH4-24C-L
all stainless steel, with left-hinged door with key lock	24" x 15"	610 x 381	116	52.6	WCH-24C-LL	WCH4-24C-LL
all stainless steel, with right-hinged door	24" x 15"	610 x 381	116	52.6	WCH-24C-R	WCH4-24C-R
all stainless steel, with right-hinged door with key lock	24" x 15"	610 x 381	116	52.6	WCH-24C-RL	WCH4-24C-RL

#### **EAGLE GROUP**

100 Industrial Boulevard, Clayton, DE 19938-8903 USA Phone: 302-653-3000 or 800-441-8440 • Fax: 302-653-2065 www.eaglegrp.com • www.eaglegrpnews.com • www.eaglemhc.com

Printed in U.S.A. ©2023 by Eagle Group

Rev. 01/23