

Profit from the Eagle Advantage®

Specification Sheet

Short Form Specifications

Eagle Surgical Scrub Sinks, model ______.

16 gauge stainless steel construction. Features include 4"-high backsplash, squared front and sides. removable access panel, temperature mixing valve, and electronic-eye faucet. Includes flat strainer, with p-trap and tail piece. Standard model features deck-mount faucet. ADA-compliant model features splashmount faucet.

Item No.:	
Project No.:	
S.I.S. No.:	

Surgical Scrub Sinks

MODELS:

□ SHS2424-1D
□ SHS2424-1W-ADA



Features

- 16 gauge type 304 stainless steel construction.
- 4"-high (102mm) backsplash.
- Squared front and sides.
- 11" (279mm)-deep sink is 20" (508mm) end-to-end and features a deep-sloped basin.
- 16 gauge type 304 stainless steel removable front access panel.
- Temperature control mixing valve.
- 1½" (38mm) NPS stainless steel flat strainer drain with p-trap and tail piece.
- Comes with 18" (457mm) flexible stainless steel supply hoses (½" NPSM FE x ¾" compression female).
- Z-clips for mounting sink to wall*.
- AC-DC control module gooseneck faucet, with waterproof connections, comes with 2.2 GPM aerator.
- Standard model features deck-mount faucet and 17½" (444mm) front-to-back sink.
- ADA-compliant model features splash-mount faucet and 16% (419mm) front-to-back sink.

Custom Options

- 2- or 3-bay sinks, with or without partitions.
- · Special backsplash height.
- Wall-mounted soap dispenser.

*Hardware for wall mounting not included.

EAGLE GROUP

100 Industrial Boulevard, Clayton, DE 19938-8903 USA
Phone: 302-653-3000 • 800-441-8440 • Fax: 302-653-2065
www.eaglegrp.com

www.eaglegrpnews.com www.eaglemhc.com

For custom configuration or fabrication needs, contact our **SpecFAB® Division**. Phone: 302-653-3000 • Fax: 302-653-2065 • e-mail: quotes@eaglegrp.com





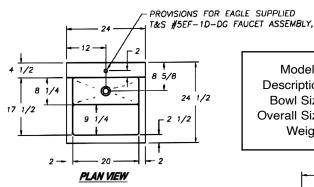


EG05.11 Rev. 11/22



Item No.:	_
Project No.:	_
S.I.S. No.:	_

Surgical Scrub Sinks

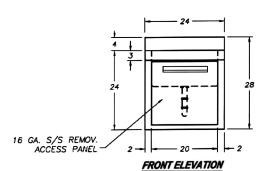


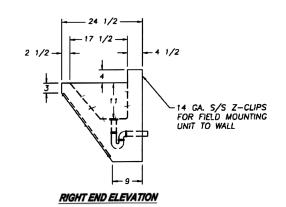
Model #: SHS2424-1D

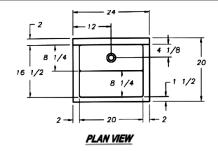
Description: wall-mount sink with deck-mount faucet

Bowl Size: 17½" x 20" (445 x 508mm) Overall Size: 24½" x 24" (622 x 610mm)

Weight: 160 lbs. (72.6 kg)







Model #: SHS2424-1W-ADA

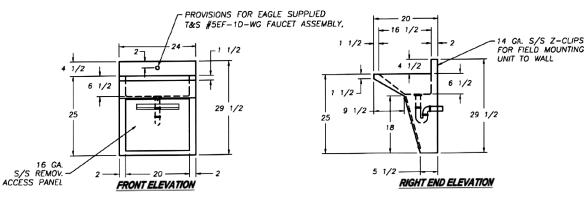
Description: wall-mount ADA-compliant sink with

splash-mount electronic faucet for

hands-free operation

Bowl Size: 16½" x 20" (419 x 508mm) Overall Size: 20" x 24" (508 x 610mm)

Weight: 165 lbs. (74.8 kg)



EAGLE GROUP

100 Industrial Boulevard, Clayton, DE 19938-8903 USA Phone: 302-653-3000 or 800-441-8440 • Fax: 302-653-2065 www.eaglegrp.com • www.eaglegrpnews.com • www.eaglemhc.com

Printed in U.S.A. ©2022 by Eagle Group

Rev. 11/22