


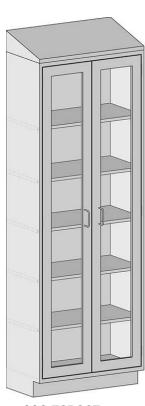
Profit from the Eagle Advantage®

Specification Sheet

Short Form Specifications

All stainless steel type 304 enclosed cabinet. 18" or 24"-deep. Flat top units are 84"-high, sloped top units are 89"-high. Widths range from 24" to 48". Five adjustable shelves. Doors with framed glass are inset double-panel construction, mounted with five-knuckle hinges and provided with 4" wire pull handle and roller catch. Designed and tested to the SEFA 8 Metal Casework recommended practices.





SSC-TCBGST-1830

Item No.:	
Project No.:	
S.I.S. No.:	

Tall Cabinets—Framed Glass Swinging Tall Cases

MODELS:

☐ SSC-TCBGL-1824	☐ SSC-TCBGLST-1824
☐ SSC-TCBGR-1824	☐ SSC-TCBGRST-1824
☐ SSC-TCBG-1830	☐ SSC-TCBGST-1830
☐ SSC-TCBG-1836	☐ SSC-TCBGST-1836
☐ SSC-TCBG-1848	☐ SSC-TCBGST-1848
☐ SSC-TCBGL-2424	☐ SSC-TCBGLST-2424
☐ SSC-TCBGR-2424	☐ SSC-TCBGRST-2424
☐ SSC-TCBG-2430	☐ SSC-TCBGST-2430
☐ SSC-TCBG-2436	☐ SSC-TCBGST-2436
☐ <i>SSC-TCBG-2448</i>	☐ <i>SSC-TCBGST-2448</i>

Design and Construction Features

- Type 304 stainless steel construction.
- Five intermediate shelves, adjustable on 3" (76mm) increments.
- Available with 18" or 24" (457 or 610mm) depth.
- Widths range from 24" to 48" (610 to 1219mm).
- Offered with single left- or right-swing door, or with double doors.
- Framed glass doors are double-panel inset construction with five-knuckle hinges, 4" wire pull, and roller catch.
- Units with flat top are 84" (2134mm) high.
- Units with sloped top are 89" (2261mm) high.

Options / Accessories

- Door locks
- ☐ Additional shelves
- Custom door pulls
- ☐ Custom sizes

CAUTION: Tall cabinets present a tipping hazard if not properly installed. Proper installation requires these cabinets to be anchored to a wall or other cabinets to improve stability and ensure door operation.

EAGLE GROUP 100 Industrial Boulevard Clayton, DE 19938-8903 USA Phone: 302-653-3000 • 800-441-8440

Fax: 302-653-2065

www.eaglegrp.com • www.eaglemhc.com

For custom configuration or fabrication needs, contact our **SpecFAB® Division**. Phone: 302-653-3000 • Fax: 302-653-2065 • e-mail: quotes@eaglegrp.com



SEFA 8 Metal Casework

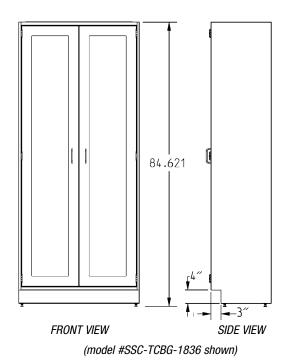
EG03.42 Rev. 11/21

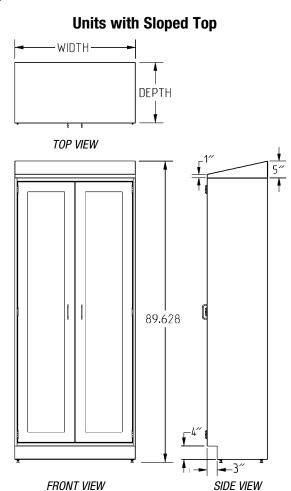


Item No.:	
Project No.:	
S.I.S. No.:	

Tall Cabinets—Framed Glass Swinging Tall Cases

Units with Flat Top WIDTH DEPTH TOP VIEW





(model #SSC-TCBGST-1836 shown)

			Units with Flat Top						Units with Sloped Top				
depth	width	width		height weigh		eight		height		weight			
in mm	in. mm	door(s)	in.	mm	lbs.	kg	model #	in.	mm	Ilbs.	kg	model #	
18" 457	24" 610	left-swing	84"	2134	443	200.9	SSC-TCBGL-1824	89″	2261	463	210.0	SSC-TCBGLST-1824	
18″ 457	24" 610	right-swing	84"	2134	443	200.9	SSC-TCBGR-1824	89″	2261	463	210.0	SSC-TCBGRST-1824	
18″ 457	30″ 762	double	84"	2134	481	218.1	SSC-TCBG-1830	89″	2261	501	227.2	SSC-TCBGST-1830	
18″ 457	36″ 914	double	84"	2134	481	218.1	SSC-TCBG-1836	89″	2261	531	240.8	SSC-TCBGST-1836	
18″ 457	48″ 1219	double	84"	2134	518	234.9	SSC-TCBG-1848	89"	2261	538	244.0	SSC-TCBGST-1848	
24" 610	24" 457	left-swing	84"	2134	473	214.5	SSC-TCBGL-2424	89″	2261	493	223.6	SSC-TCBGLST-2424	
24" 610	24" 457	right-swing	84"	2134	473	214.5	SSC-TCBGR-2424	89"	2261	493	223.6	SSC-TCBGRST-2424	
24" 610	30" 762	double	84"	2134	548	248.5	SSC-TCBG-2430	89"	2261	568	257.6	SSC-TCBGST-2430	
24" 610	36″ 914	double	84"	2134	593	268.9	SSC-TCBG-2436	89″	2261	613	278.0	SSC-TCBGST-2436	
24" 610	48" 1219	double	84"	2134	623	282.5	SSC-TCBG-2448	89"	2261	643	291.6	SSC-TCBGST-2448	

EAGLE GROUP

100 Industrial Boulevard, Clayton, DE 19938-8903 USA Phone: 302-653-3000 or 800-441-8440 • Fax: 302-653-2065

www.eaglegrp.com • www.eaglemhc.com

Printed in U.S.A. ©2021 by Eagle Group

Rev. 11/21