

Profit from the Eagle Advantage®

Specification Sheet

Short Form Specifications

All stainless steel type 304 enclosed cabinet. 22"-deep. 35" height. Wire pull handle on each drawer front. Widths range from 30" to 48" Available with double bank of ten 6"- or eight 7"-high drawers. Inset construction, double-panel drawer face, full-extension ball bearing drawer slides, leveling feet, 4" toe kick, removable back panel. Designed and tested to the SEFA 8 Metal Casework recommended practices.





Item No.:	
Project No.:	
S.I.S. No.:	

Standing Height Base Cabinets with Double-Bank Drawers

MODELS:

- ☐ SSC-HDBD6-30
- ☐ SSC-HDBD6-36
- ☐ SSC-HDBD6-48
- □ SSC-HDBD7-30
 □ SSC-HDBD7-36
- □ SSC-HDBD7-48

Design and Construction Features

- Type 304 series stainless steel construction.
- All units are 22" (559mm) front-to-back and 35" (889mm) height.
- · Double-Bank full drawers.
- Drawers feature wire pull handles.
- 4" (102mm)-high toe kick.
- Inset construction with double-panel drawer face.
- Full-extension ball bearing slides.
- Leveling feet accessible from inside the cabinet.
- Removable back panel.

Options / Accessories

- □ Drawer locks
- Soft-close drawer slides
- Custom drawer pulls
- Custom drawer combinations
- Custom sizes

EAGLE GROUP

100 Industrial Boulevard

Clayton, DE 19938-8903 USA

Phone: 202 652 2000 a 200 4

Phone: 302-653-3000 • 800-441-8440

Fax: 302-653-2065

www.eaglegrp.com • www.eaglemhc.com

For custom configuration or fabrication needs, contact our **SpecFAB® Division**. Phone: 302-653-3000 • Fax: 302-653-2065 • e-mail: quotes@eaglegrp.com

Certifications / Approvals



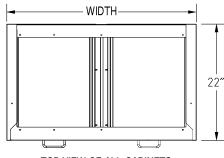
SEFA 8 Metal Casework

EG03.02 Rev. 11/21

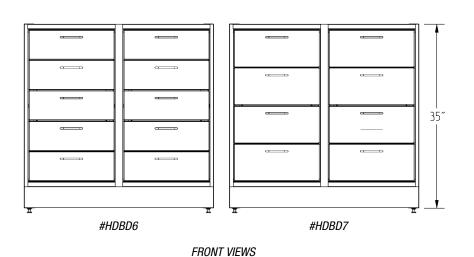


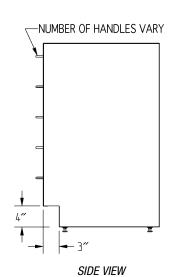
Item No.:	
Project No.:	
S.I.S. No.:	

Standing Height Base Cabinets with Double-Bank Drawers



TOP VIEW OF ALL CABINETS





				with Ten 6" (152mm) Drawers			with Eight 7" (178mm) Drawers		
(depth width		weight		1	weight			
in	mm	in	mm	lbs.	kg	model #	lbs.	kg	model #
22	″ 559	30″	762	548	248.6	SSC-HDBD6-30	244	110.7	SSC-HDBD7-30
22	″ 559	36″	914	566	256.7	SSC-HDBD6-36	253	114.8	SSC-HDBD7-36
22	″ 559	48″	1219	598	271.2	SSC-HDBD6-48	269	122.1	SSC-HDBD7-48

EAGLE GROUP

100 Industrial Boulevard, Clayton, DE 19938-8903 USA Phone: 302-653-3000 or 800-441-8440 • Fax: 302-653-2065

www.eaglegrp.com • www.eaglemhc.com

Printed in U.S.A. ©2021 by Eagle Group

Rev. 11/21