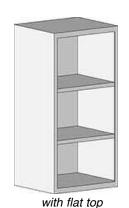


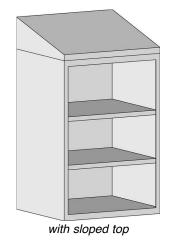
Profit from the Eagle Advantage®

Specification Sheet

Short Form Specifications

All stainless steel type 304 enclosed cabinet. 13"- or 16"-deep. Flat top units are 31"-high, sloped top units are 36"-high. Widths range from 18" to 48". Removable back panel. Two adjustable shelves. Designed and tested to the SEFA 8 Metal Casework recommended practices.





Item No.:	
Project No.:	
S.I.S. No.:	

Upper Cabinets— Open Wall Cases

MODELS:

modelo.	
□ SSC-WCO-1318	☐ SSC-WCOST-1318
□ SSC-WCO-1324	☐ SSC-WCOST-1324
□ SSC-WCO-1330	SSC-WCOST-1330
□ SSC-WCO-1336	☐ SSC-WCOST-1336
☐ SSC-WCO-1348	☐ SSC-WCOST-1348
☐ SSC-WCO-1618	☐ SSC-WCOST-1618
☐ SSC-WCO-1624	☐ SSC-WCOST-1624
□ SSC-WCO-1630	☐ SSC-WCOST-1630
□ SSC-WCO-1636	☐ SSC-WCOST-1636
□ <i>SSC-WCO-1648</i>	□ SSC-WCOST-1648

Design and Construction Features

- Type 304 stainless steel construction.
- Two intermediate shelves, adjustable on 1½" (38mm) increments.
- Available with 13" or 16" (330 or 406mm) depth.
- Widths range from 18" to 48" (457 to 1219mm).
- Units with flat top are 31" (889mm) high.
- Units with sloped top are 36" (914mm) high.

Options / Accessories

- ☐ Additional shelves
- ☐ Custom sizes

EAGLE GROUP 100 Industrial Boulevard Clayton, DE 19938-8903 USA Phone: 302-653-3000 • 800-441-8440

Fax: 302-653-2065

www.eaglegrp.com • www.eaglemhc.com

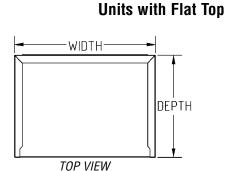
For custom configuration or fabrication needs, contact our SpecFAB® Division. Phone: 302-653-3000 • Fax: 302-653-2065 • e-mail: quotes@eaglegrp.com

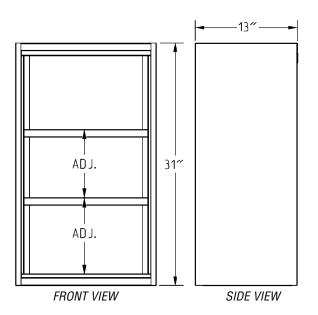


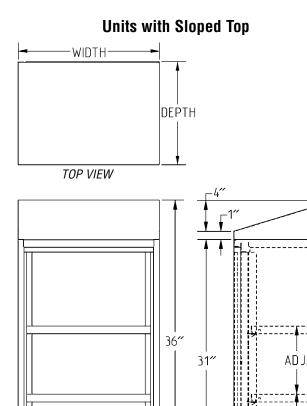
EG03.03A Rev. 05/21



Upper Cabinets—Open Wall Cases







					with	n Flat Top	with Sloped Top		
depth width		idth	weight			weight			
in	mm	in	mm	lbs.	kg	model #	lbs.	kg	model #
13″	330	18″	457	117	53.1	SSC-WCO-1318	132	59.9	SSC-WCOST-1318
13″	330	24"	610	123	55.8	SSC-WCO-1324	138	62.6	SSC-WCOST-1324
13″	330	30″	762	129	58.5	SSC-WCO-1330	144	65.3	SSC-WCOST-1330
13″	330	36″	914	141	63.9	SSC-WCO-1336	156	70.7	SSC-WCOST-1336
13″	330	48″	1218	165	74.8	SSC-WCO-1348	180	81.6	SSC-WCOST-1348
16″	406	18″	457	122	55.3	SSC-WCO-1618	137	62.1	SSC-WCOST-1618
16″	406	24"	610	128	58.0	SSC-WCO-1624	143	64.9	SSC-WCOST-1624
16″	406	30″	762	134	60.8	SSC-WCO-1630	149	67.6	SSC-WCOST-1630
16″	406	36″	914	146	66.2	SSC-WCO-1636	161	73.0	SSC-WCOST-1636
16″	406	48″	1219	170	77.1	SSC-WCO-1648	185	83.9	SSC-WCOST-1648

FRONT VIEW

EAGLE GROUP

100 Industrial Boulevard, Clayton, DE 19938-8903 USA Phone: 302-653-3000 or 800-441-8440 • Fax: 302-653-2065 www.eaglegrp.com • www.eaglemhc.com

Printed in U.S.A.
©201 by Eagle Group

ADJ.

SIDE VIEW

Rev. 05/21