

Profit from the Eagle Advantage®

# **Specification Sheet**

## **Short Form Specifications**

All stainless steel type 304 enclosed cabinet. 22"-deep. 29%" height. Cabinet widths offered in 18" or 24". Available with two 3"-high drawers, or with one 6"-high drawer. All cabinets feature left-swing or right-swing door. Inset construction with double-panel doors and drawer faces, door mounted with five-knuckle hinges and roller catch, drawers provided with full-extension ball bearing drawer slides, 4" wire pull on all doors and drawers, leveling feet, 4" toe kick, and adjustable shelf. Designed and tested to the SEFA 8 Metal Casework recommended practices.









# Sitting Height Base Cabinets with Door/Drawer Combination

Project No.:

S.I.S. No.:

## **MODELS:**

- □ SSC-SDDLT3-18
- □ SSC-SDDLT3-24
- □ SSC-SDDRT3-18
- ☐ SSC-SDDRT3-24
- □ SSC-SDDLT6-18
  □ SSC-SDDLT6-24
- □ \$\$C-\$DDE10-24 □ \$\$C-\$DDRT6-18
- □ SSC-SDDRT6-24

# **Design and Construction Features**

- Type 304 stainless steel construction.
- All units are 22" (559mm) front-to-back and 29%" (740mm) height.
- Units with 3" (76mm)-high drawers feature two full drawers, and left- or right-swing door.
- Units with 6" (152mm)-high drawers feature one full drawer, and left- or right-swing door.
- Drawers and doors feature wire pull handles.
- 4" (102mm)-high toe kick.
- Inset construction with double-panel doors and drawer faces.
- Full-extension ball bearing slides.
- Five-knuckle hinges.
- · Leveling feet accessible from inside the cabinet.
- Shelves adjustable on 1/2" increments.

## **Options / Accessories**

- ☐ Glass doors ☐ Soft-close drawer slides ☐ Door locks ☐ Custom drawer/door pulls
- ☐ Drawer locks ☐ Custom sizes
- ☐ Additional shelves

## **Certifications / Approvals**



SEFA 8 Metal Casework

100 Industrial Boulevard Clayton, DE 19938-8903 USA Phone: 302-653-3000 • 800-441-8440

Fax: 302-653-2065

**EAGLE GROUP** 

www.eaglegrp.com • www.eaglemhc.com

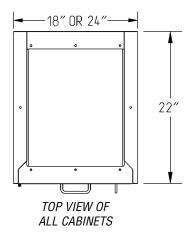
For custom configuration or fabrication needs, contact our **SpecFAB® Division**. Phone: 302-653-3000 • Fax: 302-653-2065 • e-mail: quotes@eaglegrp.com

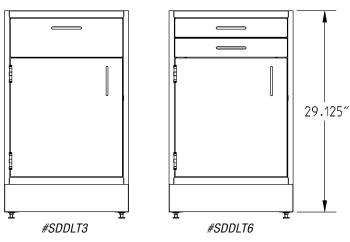
EG03.01C Rev. 03/21



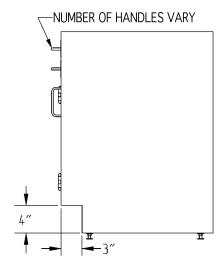
Item No.:
Project No.:
S.I.S. No.:

# Sitting Height Base Cabinets with Door-Drawer Combination





FRONT VIEWS (OF UNITS WITH LEFT-SWING DOOR)



SIDE VIEW OF ALL UNITS

						Units with Two 3" (76mm) Drawers			Units with One 6" (152mm) Drawer		
depth		width		ĺ	weight			weight			
	in	mm	in	mm	door included	lbs.	kg	model #	lbs.	kg	model #
	22"	559	18″	457	left-swing door	117	53.1	SSC-SDDLT3-18	112	50.8	SSC-SDDLT6-18
	22"	559	18″	457	right-swing door	117	53.1	SSC-SDDRT3-18	112	50.8	SSC-SDDRT6-18
	22"	559	24"	610	left-swing door	142	64.4	SSC-SDDLT3-24	137	62.1	SSC-SDDLT6-24
	22"	559	24"	610	right-swing door	142	64.4	SSC-SDDRT3-24	137	62.1	SSC-SDDRT6-24

**EAGLE GROUP** 

100 Industrial Boulevard, Clayton, DE 19938-8903 USA Phone: 302-653-3000 or 800-441-8440 • Fax: 302-653-2065 www.eaglegrp.com • www.eaglemhc.com

Printed in U.S.A. ©2021 by Eagle Group

Rev. 03/21