PART #333309

Spec–Master® Drawers for Tables with Channel Frame

(Drawers #502971 and 502972)

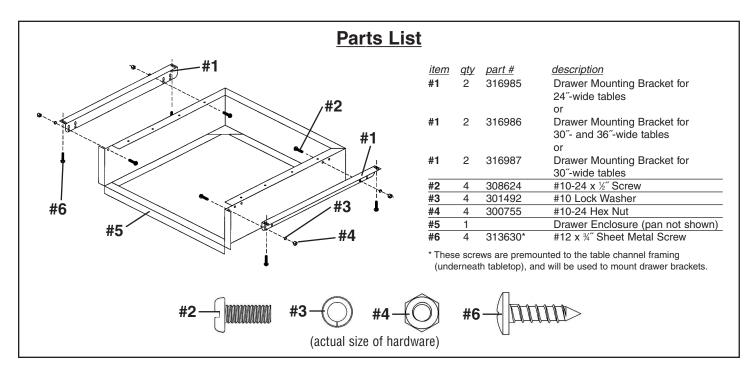
ASSEMBLY INSTRUCTIONS

(For Tables with Angle Frame, see Page 3)

CAUTION

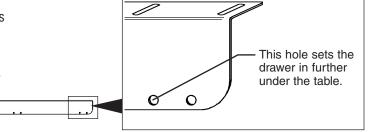
INSPECT CONTENTS IMMEDIATELY AND FILE CLAIM WITH DELIVERING CARRIER FOR ANY DAMAGE. SAVE YOUR BOX AND ALL PACKING MATERIALS.

YOU ARE RESPONSIBLE FOR DAMAGE TO YOUR UNIT IF RETURNED IMPROPERLY PACKED.



Before assembly:

- Determine applicable sets of holes in brackets and in drawer enclosure.
- Please note that 20" x 15" drawers require holes to be drilled into table channel framing.





EG9825 Revised 10/05



- 100 Industrial Boulevard, Clayton, Delaware 19938-8903 U.S.A. www.eaglegrp.com
- Phone: 302/653-3000 (Foodservice) 800/441-8440 (MHC/Retail) 800/637-5100
- Fax: 302/653-2065 or 302/653-3036

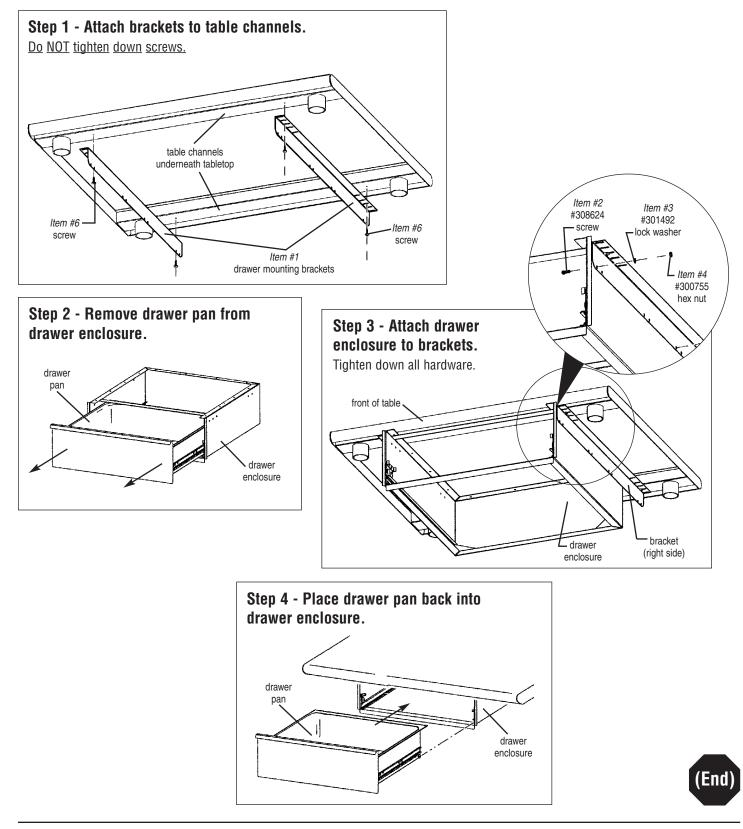
Eagle Foodservice Equipment, Eagle MHC, SpecFAB, and Retail Display are divisions of Eagle Group. ©2005 by the Eagle Group

Spec–Master® Drawers for Tables with Channel Frame

(Drawers #502971 and 502972)

ASSEMBLY INSTRUCTIONS

(continued from front page)



PLEASE NOTE:

To mount drawers onto custom equipment with angle frame construction, kit #605499 is required.

Spec-Master® Drawers for Tables with Angle Frame

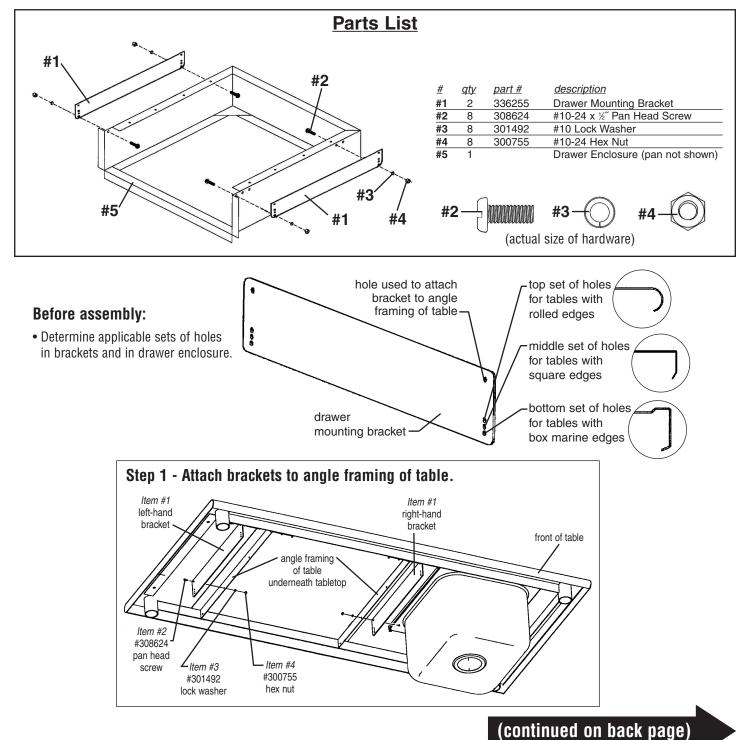
(Drawers #502971 and 502972)

ASSEMBLY INSTRUCTIONS

CAUTION

INSPECT CONTENTS IMMEDIATELY AND FILE CLAIM WITH DELIVERING CARRIER FOR ANY DAMAGE. SAVE YOUR BOX AND ALL PACKING MATERIALS.

YOU ARE RESPONSIBLE FOR DAMAGE TO YOUR UNIT IF RETURNED IMPROPERLY PACKED.

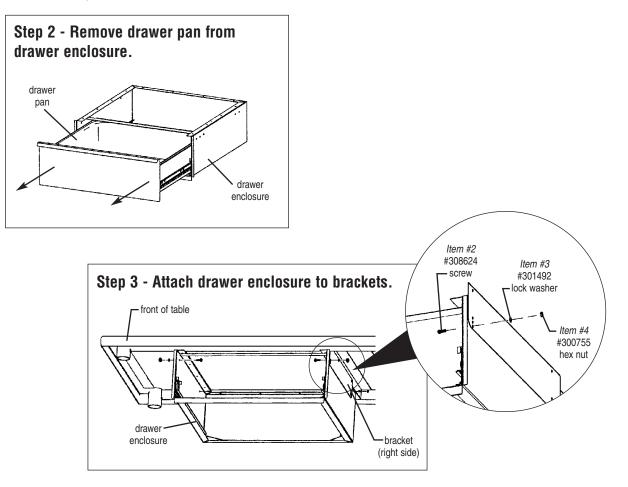


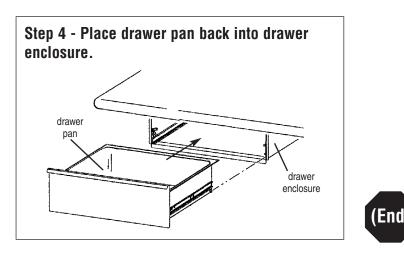
Spec-Master® Drawers for Tables with Angle Frame

(Drawers #502971 and 502972)

ASSEMBLY INSTRUCTIONS

(continued from page 3)







100 Industrial Boulevard, Clayton, Delaware 19938-8903 U.S.A.
Www.eaglegrp.com
Phone: 302/653-3000
(Foodservice) 800/441-8440
(MHC/Retail) 800/637-5100
Fax: 302/653-2065 or 302/653-3036

Eagle Foodservice Equipment, Eagle MHC, SpecFAB, and Retail Display are divisions of Eagle Group. ©2005 by the Eagle Group