

PORTABLE HAND SINKS

STAINLESS STEEL AND LAMINATED BASE



Profit from the Eagle Advantage®

PORTABLE HAND SINKS

I NO ADDITIONAL PLUMBING I ALL YOU NEED IS WATER & 120-VOLT RECEPTACLE I

Eagle Portable Hand Sinks offer a mobile solution for adding handwashing in unconventional locations, or where they are needed on a temporary basis. None require additional plumbing-all you need is water and 120-volt receptacle. With both enclosed base and open base models available, you're sure to find an Eagle portable sink to meet your needs.

A variety of sinks available, choose between sinks with "Biltmore Cherry" Wilsonart® laminated plywood cabinet base, or with heavy gauge stainless steel cabinet body. Then choose between sinks with single 10" x 14" stainless steel bowl, three stainless steel bowls, or one removable acrylic water plate (patent pending). Each choice then offers a sink with hot and cold water (utilizing hot water heater included), or with cold water only.

Standard Features

- Stainless steel top with box marine edge on front and ends, and with either 8 1/2"
 -high backsplash (on sinks with stainless bowls) or 10 1/4" -high backsplash (on sinks with acrylic water plate).
- Deck mount faucet with 8" spout and 1/4" turn handles.
- Towel rack accommodates standard rolled paper towels.
- Deck mount soap dispenser.
- 5-gallon fresh water tank.
- 7-gallon gray water tank.
- Units with hot & cold water include
 2.5-gallon hot water heater and bracket.





Options for Portable Hand Sinks

- Extra 5-gallon fresh tank.
- Extra 7-gallon soiled tank.
- · Perimeter bumper.
- Electronic-eye faucet (A).
- Custom etching in water plate (B).
- Poly board for sinks with water plate (C).



Touch-Free Portable Hand Sinks

Features heavy gauge stainless steel cabinet with double pan hinged stainless steel door and lock.

Overall dimensions: 24" width, 26" length and 56 3/4" height.

Hands-free operation matches the portability of this newest addition to Eagle's line of Portable Hand Sinks. Convenient for indoor facilities, while durable for outdoor use where water is limited and hands-free cleanliness is of utmost importance.

Paper towel dispenser, soap dispenser, and faucet are all TOUCH-FREE, critical in clean water management while promoting good hygiene practice.

Download
Product Announcement
EG8212

Sink Bowl 14" x 10" without Water Heater PHS-S-C-TF

with Water Heater
PHS-S-H-TF



Portable Hand Sinks with Stainless Steel Cabinet

Features stainless steel cabinet body with double pan hinged stainless steel locking door. 4" casters (2 w/brake, 2 swivel) with non-marking tread.

Overall dimensions: 24" width, 26" length and 44 1/2" height.



Sinks with Single 14" x 10" Bowl with Cold water only PHS-S-C

with Hot & Cold water PHS-S-H

Sinks with Three Bowls with Cold water only PHS-A-C

with Hot & Cold water PHS-A-H

Download Spec Sheet EG20.06A



Sinks with Removable
Acrylic Water Plate
with Cold water only
PHS-A-C

with Hot & Cold water
PHS-A-H

Portable Hand Sinks with Open Base



Features heavy gauge stainless steel tabletop with 10 3/8" x 12 3/4" x 6" removable pan, deckmount faucet, and trash chute.

Overall dimensions: 30" width, 30" length and 34 7/8" height.

Sink with solid undershelf

with Cold water only PHSE-S-C

with Hot & Cold water PHSE-S-H

Overall dimensions: 42" x 30" x 37 7/8".



Download Spec Sheet EG20,06B Sink with wire undershelf with Cold water only PHSEWB-S-C

with Hot & Cold water PHSEWB-S-H

Eagle Group is a proud partner with





If you like our Touch Free Portable Hand Sinks....

check out our Touch Free Handwashing System!



Eagle's HFL-5000 Touch Free Handwashing Systems offer the ultimate hands-free combination of components to meet every sanitation requirement.

The Eagle HFL-5000 hand washing system is protected by a Microgard® antimicrobial coating, and its users don't touch a thing - the soap dispenser, faucet and paper towel dispenser are all touch-less!

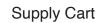
Download Spec Sheet HFL 5000



Portable Hand Sink Supply Carts

Features a 24" x 24" wire shelf with patented Quad-Truss® design. All components are chrome plated.

Overall dimensions 31 15/16" x 26 3/16" x 39"



with water tanks PHS-SUPCRT-B

without water tanks PHS-SUPCRT-A





Water Tanks

Fresh and Waste Water Tanks
5- gallon Fresh Water tank

PHS-CLNTNK

7- gallon Waste Water tank
PHS- WSTTNK





Profit from the Eagle Advantage®



Portable Hand Sinks with Laminated Cabinet

Features plywood cabinet base with "Biltmore Cherry" Wilsonart® laminated millwork, locking doors with satin finish handles, and 3"recessed plate casters with rubber tread.

Overall dimensions: 25" width, 28" length, 44 1/2" height.



Sinks with Single

sink with single bowl

14" x 10" Bowl with Cold water only PHS-S-C-LB

with Hot & Cold water
PHS-S-H-LB

Sinks with Three Bowls

with Cold water only PHS-S3-C-LB

with Hot & Cold water PHS-S3-H-LB



3- Bowl Portable Sink with Solid Surface!



shown with optional electronic-eye

Sinks with Removable
Acrylic Water Plate
with Cold water only
PHS-A-C-LB

with Hot & Cold water
PHS-A-H-LB



- Solid top with marine edge on all sides, recessed sponge area,and tapered front for drainage into sink compartments.
- T&S deck-mount faucet with 8" spout and wrist handles.
- Three 8" x 13 3/4" x 5" sink.




Used with optional poly board, sink with removable acrylic water plate can be turned into a portable cutting area or prep station!

Remove the plate by simply lifting the front of the plate and unhooking the

rear flange.

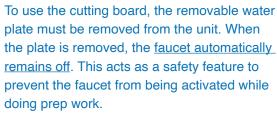


sink with removable water plate



How could you use an optional electronic-eye faucet without accidentally activating it?

Here's how...







sink with water plate removed and poly board added, ready for cutting or prep work!

A variety of other **Hand Sinks** available...





CLICK HERE TO VIEW OUR HAND SINK BROCHURE →

Eagle offers a wide range standard, touch-free and specialty hand sinks.





Other lines of sinks **available...**

Spec-Master® FN Series Coved Corner Sinks

Available without drainboard, with drainboard on left or right end, or on both ends.



- Stainless steel gussets, feet, legs and crossbracing.
- Front-to-back and side-to-side adjustable crossbracing.
- Basket-type waste drains with 1 1/2" outlet.
- 14 gauge type 403 18-8 stainless steel.
- 14"-deep bowls with 5/8" radius.
- 9 1/2" "-high backsplash with 1" upturn and tile edge.

Eagle Hand Sinks The Industry's Clean Leader





CLICK HERE TO VIEW OUR SANITATION BROCHURE

Let the industry's clean leader help by giving you the widest range of hand sink choices. With over 40 models to choose from and a wide array of configurations and accessories, you'll find a solution for every application.

Eagle Group

100 Industrial Blvd. Clayton, DE 19938 1-800-441-8440 Fax: 302-653-2065

www.eaglegrp.com





Profit from the Eagle Advantage®