

Profit from the Eagle Advantage®

# **Specification Sheet**

## **Short Form Specifications**

Eagle Four-Compartment Utility Sinks, model \_\_\_\_\_\_. Constructed of type 304 or 430 stainless steel with square corners, Euro-Style edging on front, and 8" backsplash. All partitions have %" rolled top edge. Faucet holes punched on 8" centers (set of two). All outside corners to be bullnosed for clean, safe edges. 1%" 0.D. galvanized tubular legs with adjustable bullet feet.



# four-compartment utility sink

(Intione	•	Accessories
	•	ALLESSIIIIES

☐ Faucets	Lever waste with overflow
■ Detachable drainboard *	Stainless steel legs
■ Lever waste	Stainless steel feet

### **Design and Construction Features:**

- For numerous applications when NSF approval is not required (For NSF-approved utility sinks, add prefix "N-" to model number. Example: N-2460-2-16/3)
- Entire assembly is fuse welded and planished, providing a one-piece seamless sink unit.
- 34½" to 35½" (876 to 902mm) working height.

# **EAGLE GROUP**

100 Industrial Boulevard, Clayton, DE 19938-8903 USA Phone: 302-653-3000 • Fax: 302-653-2065 www.eaglegrp.com

Foodservice Division: Phone 800-441-8440 MHC/Retail Display Divisions: Phone 800-637-5100

For custom configuration or fabrication needs, contact our **SpecFAB® Division**. Phone: 302-653-3000 • Fax: 302-653-2065 • e-mail: quotes@eaglegrp.com

Item No.:	
Project No.:	
S.I.S. No.:	

# Four-Compartment Utility Sinks with Square Corner Construction

#### MODELS:

- **□** 1872-4-16/4
- **□** 1872-4-16/3
- **□** 2172-4-16/4
- □ 2172-4-16/3
- □ *2472-4-16/4*
- **□** 2472-4-16/3
- **□** 2172-4-18-16/4
- **□** 2172-4-18-16/3

#### Top:

- · All partitions have euro-style front edge.
- · Available with detachable\* or welded drainboards.
- 8" (203mm) splash features 2" (51mm) return to wall on 45° angle, with 1" (25mm) upturn.
- Set of two 1½" (29mm) faucet holes punched on 8" (203mm) centers.

#### Legs:

- 1%" (41mm)-diameter heavy-gauge galvanized tubing.
- High-impact corrosion-resistant 1" (25mm) adjustable bullet feet.
- Leg locations fall directly under sink bowls, providing increased stability and maximum weight support.

# Sink Bowls:

- 16 gauge type 304 or 430 stainless steel.
- 13%" (340mm)-deep compartments.
- 12-gauge leg gussets welded to a die-cut heavy-gauge reinforcing plate underneath sink bowls.
- Drain holes are 3½" (89mm)-diameter, recessed, and complete with 1½" (38mm) IPS basket-type waste drains, which is shipped loose.

**AUTOQUOTES** 



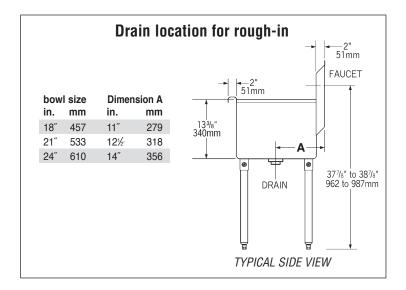
EG20.13D Rev. 06/14

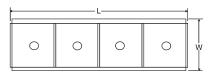
 $<sup>^{\</sup>star}$  See Spec Sheet #EG20.13E for optional detachable drainboards.



Item No.:	
Project No.:	
S.I.S. No.:	

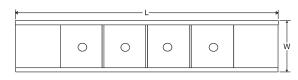
# Four-Compartment Utility Sinks with Square Corner Construction





# Sinks with No Drainboards

16 gauge type 430 stainless steel	16 gauge type 304 stainless steel		BOWL DIMENSIONS   width length			DRAINBOARD length			OVERALL DIMENSIONS width length				weight		
model #	model #	in.	mm	in.	mm	quantity	in.	mm	in.	mm	in.	mm	lbs.	kg	
1872-4-16/4	1872-4-16/3	18″	457	18″	457	0	n/a	a	22"	559	73%"	1864	110	49.9	
2172-4-16/4	2172-4-16/3	21″	533	18″	457	0	n/	a	25″	635	73%"	1864	115	52.2	
2472-4-16/4	2472-4-16/3	24"	610	18″	457	0	n/	a	28″	711	73%"	1864	125	56.7	



# Sinks with Double Drainboards

16 gauge type 430	16 gauge type 304	BO	WL DI	DRAINBOARD			<b> OVERALL DIMENSIONS</b>							
stainless steel	stainless steel	wic	width length			len	gth	width		length		weight		
model #	model #	in.	mm	in.	mm	quantity	in.	mm	in.	mm	in.	mm	lbs.	kg
2172-4-18-16/4	2172-4-18-16/3	21″	533	18″	457	2	18″	457	25″	635	108¼″	2750	155	70.3

## **EAGLE GROUP**

100 Industrial Boulevard, Clayton, DE 19938-8903 USA

Phone: 302-653-3000 • Fax: 302-653-2065

www.eaglegrp.com

Foodservice Division: Phone 800-441-8440 MHC/Retail Display Divisions: Phone 800-637-5100

Printed in U.S.A. ©2014 by Eagle Group Rev. 06/14