

Profit from the Eagle Advantage®

Specification Sheet

Short Form Specifications


Eagle Wall Mounted Stainless Steel Table, model 304 series stainless steel construction. Work surface available in 16- or 14-gauge. Wall mounted brackets are 14-gauge. Available with flat top, upturn, or backsplash. Optional end splashes, integral sink bowl, drawers, and various edge designs available. Working load capacity of 200 lbs.

Item No.:	
Project No.:	
S.I.S. No.:	

Wall Mounted Stainless Steel Tables

MODELS*:

- □ *T3048S*
- □ *T3060S*
- □ *T3072S*
- * For complete model numbers, see back page.



- Facilitates small rolling cabinets which can be moved in and out.
- Available with flat top, 1½" (38mm) rear upturn, or 4½" (114mm) rear backsplash.
- Available with rolled edge* or with box marine counter edge*.
- Tabletop available in 16- or 14-gauge type 304 series stainless steel.
- 14-gauge brackets with hole for electrical wire run.
- Wall mounted for environments with frequent wash downs.
- 200-lb. weight capacity.
- Options available include integral sink bowls, drawers, end splashes, and latex sound deadening.

* On tables with flat top:

Rolled edge, if chosen, is on the front, with ends and rear turned down 90°. Box marine counter edge, if chosen, is on all four sides.

On tables with upturn and backsplash:

Rolled edge, if chosen, is on the front, with ends turned down 90°. Box marine counter edge, if chosen, is on front and ends.

Options / Accessories ☐ Integral sink bowls

- Drawers
- ☐ End splashes
- Latex sound deadening
- Other edges (see back page for optional edges available)

EAGLE GROUP

100 Industrial Boulevard, Clayton, DE 19938-8903 USA

Phone: 302-653-3000 • Fax: 302-653-2065

www.eaglegrp.com

Foodservice Division: Phone 800-441-8440 MHC/Retail Display Divisions: Phone 800-637-5100

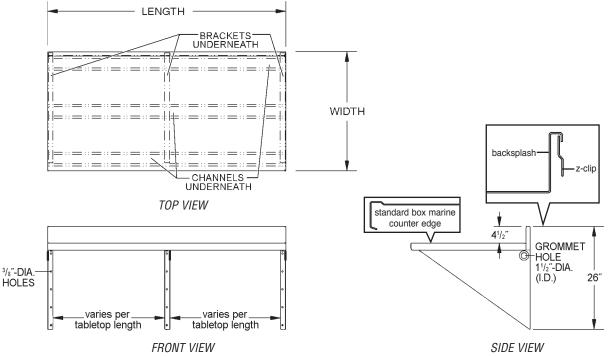
For custom configuration or fabrication needs, contact our SpecFAB® Division. Phone: 302-653-3000 • Fax: 302-653-2065 • e-mail: guotes@eaglegrp.com

AUTOQUOTES



EG10.01 Rev. 08/14

Item No.: _	
Project No.: _	_
S.I.S. No.: _	



(note: shown with box marine counter edge and backsplash)

Tables with Flat Top

				Ī		WITH 16/304 TABLETOP	WITH 14/304 TABLETOP	WITH 14/304 TABLETOP WITH
	width length		no. of	WITH ROLLED EDGE *	WITH ROLLED EDGE *	BOX MARINE COUNTER EDGE		
	in.	mm	in.	mm	brackets	model #	model #	model #
	30″	762	48″	1219	3	WT3048SEB	WT3048SE	WT3048SEM
	30″	762	60″	1524	3	WT3060SEB	WT3060SE	WT3060SEM
	30"	762	72″	1829	4	WT3072SEB	WT3072SE	WT3072SEM

^{*} Sides and rear turned down 90°.

Tables with 1\" Upturn

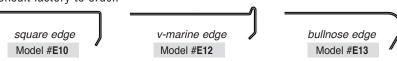
iables iiiii 1/1 optaiii							
		l	_ [WITH 16/304 TABLETOP	WITH 14/304 TABLETOP	WITH 14/304 TABLETOP WITH
١	width length		no. of	WITH ROLLED EDGE	WITH ROLLED EDGE	BOX MARINE COUNTER EDGE	
in.	mm	in.	mm	brackets	model #	model #	model #
30"	762	48″	1219	3	UWT3048SEB	UWT3048SE	UWT3048SEM
30"	762	60″	1524	3	UWT3060SEB	UWT3060SE	UWT3060SEM
30"	762	72″	1829	4	UWT3072SEB	UWT3072SE	UWT3072SEM

Tables with 41/" Backsplash

Tubioo with 472 Duokopiuon								
					WITH 16/304 TABLETOP	WITH 14/304 TABLETOP	WITH 14/304 TABLETOP WITH	
W	width length		no. of	WITH ROLLED EDGE	WITH ROLLED EDGE	BOX MARINE COUNTER EDGE		
in.	mm	in.	mm	brackets	model #	model #	model #	
30″	762	48″	1219	3	WT3048SEB-BS	WT3048SE-BS	WT3048SEM-BS	
30"	762	60″	1524	3	WT3060SEB-BS	WT3060SE-BS	WT3060SEM-BS	
30″	762	72″	1829	4	WT3072SEB-BS	WT3072SE-BS	WT3072SEM-BS	

Optional table edges available

Consult factory to order.



EAGLE GROUP • 100 Industrial Boulevard, Clayton, DE 19938-8903 USA

Phone: 302-653-3000 • Fax: 302-653-2065 • www.eaglegrp.com

Foodservice Division: Phone 800-441-8440 • MHC/Retail Display Divisions: Phone 800-637-5100

Printed in U.S.A. ©2014 by Eagle Group

Rev. 08/14